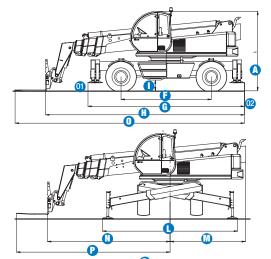
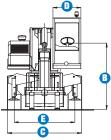


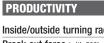


Specifications

MODEL	GTH™-5022 R		
MEASUREMENTS	Metric	Imperial	
Lifting height maximum	21.93 m	71 ft 11 in	
Lifting capacity maximum	5,000 kg	11,022 lbs	
Lift capacity at maximum height	2,500 kg	5,511 lbs	
Lift capacity at maximum reach	400 kg	882 lbs	
Forward reach maximum	18.93 m	62 ft 1 in	
Reach at maximum height	4.10 m	13 ft 5 in	
A Height	3.05 m	10 ft	
Height at steering wheel	2.20 m	7 ft 3 in	
C Width	2.49 m	8 ft 2 in	
🕕 Cab width	93 cm	3 ft	
Track	2.02 m	6 ft 8 in	
🕞 Wheelbase	3.50 m	11 ft 6 in	
🕒 Length at stabilisers	6.06 m	19 ft 11 in	
🕒 Length at fork-holder plate	7.70 m	25 ft 3 in	
Ground clearance	43 cm	1 ft 5 in	
Overall width, stabilisers extended	5.15 m	16 ft 11 in	
M Side rear overhang	2.87 m	9 ft 5 in	
NSide front overhang	4.67 m	15 ft 4 in	
0 Overall length	8.88 m	29 ft 2 in	
POverall front overhang	5.85 m	19 ft 2 in	
0 Obstruction angle	17°	17°	
Departure angle	17°	17°	







Inside/outside turning radius	2.55 m/4.82 m	8 ft 4 in/15 ft 10 in
Break out force (with 500L shovel SAE J 732)	8,400 kg	18,518 lbs
Towing capacity at dynamometer*/**	11,500 kg/11,500 kg	25,353 lbs/25,353 lbs
Drive speed max.	30 km/h	18.6 mph
Fork-holder plate rotation	131°	131°
Chassis levelling on front axle	+/- 8°	+/- 8°
Floating forks	L 1200 mm	L 3 ft 11 in
	Section 150x50 mm	Section 6 in x 2 in
Tyres (DIN 70361)	445/65 R 22.5" AR-01	
Lifting/lowering speed**	25 sec./18 sec.	25 sec./18 sec.
Extension/retraction speed**	38 sec./21 sec.	38 sec./21 sec.

PUWER			
Engine		Perkins 1106D-E66TA 6-cylinder T Diesel 156 hp (116.5 kW), Tie	
Tank capacities	Fuel	125 L	27.5 gal
	Engine oil	18 L	4 gal
	Hydraulic oil	200 L	44 gal

76 dB (LpA)	76 dB (LpA)
105 dB (LwA)	105 dB (LwA)
	(1)

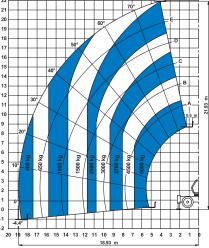
VIBRATION LEVEL		
Vibration level hand-arm system	<2.5 m/s ²	<8 ft 2 in/s ²
Vibration level whole body	0.23 m/s ²	9 in/s²

WEIGHT		
Weight***	19,250 kg	42,435 lbs
	·	

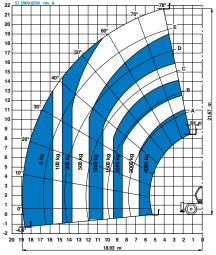
STANDARDS COMPLIANCE

EU Machinery Directive 2006/42/EC

Operating cab conforms to ISO3471 (ROPS) and ISO3449 (FOPS) Low emission engine conforms to EU Directive 97/68/EC stage III 2000/14/EC EU Directive (noise)



Lift capacity chart (with stabilisers, 0°)



Lift capacity chart (without stabilisers, 0°) EN 13000 Cranes 02/10. Part No. B108020UK

*Max. load, **Without load *** Weight will vary depending on options and/or country standards



Features

STANDARD FEATURES

MEASUREMENTS

- 5,000 kg (11,022 lb) maximum lift capacity
- 21.93 m (71 ft 11 in) maximum lift height
- 18.93 m (62 ft 1 in) maximum forward reach

PRODUCTIVITY

- 4 x 4
- 4 wheel drive
- 3 steering modes:
 - front wheel steer
 - crab steer
 - coordinated steer
- Hydraulic line on boom
- Electric line on boom including cable reel and cable bracket
- Power assisted steering
- Front and rear stabilisers
- · Continuous rotation
- Hydrostatic transmission with variable displacement pump and motor
- Two-speed mechanical gearbox with electric two-mode switch
- Multifunction electro-proportional 5x1 joystick
- Limited slip differential on front axle
- Chassis leveling on front axle +/- 8°
- Floating forks
- Attachment holder plate with hydraulic coupling
- Two-section door (glass upper/steel lower)
- Electronic angle/length indicators (monitor)
- · Battery disconnection switch
- Adjustable suspended seat with operator detection seat switch
- · Large diameter steering wheel
- Front & rear windscreen wipers
- Sunshield
- Roof protection grid
- Two side rear view mirrors
- · Front & rear lights
- Side mounted engine for easy access to components
- · Oil immersed, multi-disc brakes on both axles
- · Lockable fuel tank
- Longitudinal stability control system :
- Visible display and load moment LEDs indicator
- Audible alarm
- Automatic lock-out of boom extension and lowering
- Automatic lock-out of stabilisers
- Automatic lock-out of rear axle
- Maintenance collar
- Man-platform/Jib/Winch pre-arrangement

POWER

• Perkins Turbo Diesel 156 hp (116.5 kW)

TYRES

• 445/65 R 22.5" AR-01-TL (DIN 70361)

OPTIONS & ACCESSORIES

PRODUCTIVITY

- Air conditioningSecond hydraulic line on boom
- Concrete mixing bucket pre-arrangement
- Centering holder boom pre-arrangement
- Windshield protection grid
- Adjustable spotlight on boom
- Adjustable spotlight on cab
- Fish eye rear view mirror in the back
- Wiper on cab roof
- Water muffler
- · Second joystick kit on left handside
- Radio remote control
- High proportional valve-block
- Optical-audible system for stabilisers
- Foam filled tyre 445/66 R22.5 AR-01-TL
- Biodegradable naturelle HF-E Shell oil
- 6-ton towing hitch

ATTACHMENT OPTIONS

- Spare wheel 445/66 R22.5
- Spare wheel foam filled 445/66 R22.5
- Loading shovel 500 L
- Concrete bucket 500/800 L manual/hydraulic discharge
- Concrete mixing bucket 500 L with remote control
- Brick-holder basket
- Hydraulic jack 20 ton and 30 mm wheel nut wrench
- FEM 3 plate and forks kit
- Fork side-shift (+/- 100 mm)
- Fixed hook on plate
- 4 m jib,900 kg capacity
- 4 m jib with 900 kg capacity hydraulic winch
- Hydraulic winch 3000/5000 kg
- Centering holder boom
- Fixed man-platform
- Rotating / Extendable man-platform



CO.MA.CO S.r.l.

via XIV Strada 21 - 20020 Cesate (MI) - Italy Tel. +39 02 99065169 info@comacopro.com <u>www.comacopro.com</u>

Effective date: February, 2010. Product specifications and prices are subject to change without notice or obligation. The photographs and/or drawings in this document are for illustrative purposes only. Refer to the appropriate Operator's Manual for instructions on the proper use of this equipment. Failure to follow the appropriate Operator's Manual when using our equipment or to otherwise act irresponsibly may result in serious injury or death. The only warranty applicable to our equipment is the standard written warranty applicable to the particular product and sale and we make no other warranty, expressed or implied. Products and services listed may be trademarks, service marks or trade-names of Terex Corporation and/or their subsidiaries in the U.S.A. and many other countries. Genie is a Registered Trademark of Terex South Dakata, Inc. © 2010 Terex Corporation.

